

Statistical Modeling of Mystical Concepts in Khaghani's Divan Using Text Mining

Ming-Ming Yin, Mohammad Reza Mahmoudi and Ali Abbasalizadeh

EasyChair preprints are intended for rapid dissemination of research results and are integrated with the rest of EasyChair.

April 12, 2022

Statistical Modeling of Mystical Concepts in Khaghani's Divan using Text Mining

Ming-Ming Yin

Department of Chinese Language and Literature, Hefei University, Hefei, China Mohammad Reza Mahmoudi

Department of Statistics, Faculty of Science, Fasa University, Fasa, Iran

Ali Abbasalizadeh

Department of Persian Literature, Fasa University, Fasa, Iran

Abstract. Text analysis provides an exciting approach for extracting knowledge from text data. Recently, text analysis has been applied in many research fields. In this study it was demonstrated that how text analysis can be applied to literary researches. All the lines of Khaghani's Divan have been considered using different text analysis methods. Then the accuracy of the applied methods is compared.

Keywords: Classification, Khaghani, Literature, Text Mining.

1. Introduction

Prevalence of mystical thinking in Persian poetry has been the prelude of a drastic course in the Persian literature and mysticism; an evolution which has added meaning and profundity to Persian poetry. It is established that prevalence of mystical ideology in Iran has reached a level where all the poets and writers has voluntarily or not been engaged with it.

In this respect Afzal Aldin Khahgani E Shervani, the prestigious sixth century poet, introduced some variegated concepts claiming in various works to be the true successor of Sanaii. Proposed by himself, the idea has been the subject of controversy among mystics and scholars.

Moulana (Moulavi, 2007) takes an ambivalent stand to this issue of interest, after talking about grandeur of pain, he uses two lines by Khaghani as a support which proves the acceptance of Khaghani's mystical concepts. Somewhere else, Tabrizi (1990) says "two lines from Khaghani are worth the whole Sanaii's Divan". Oufi (1982) equals him in purity with Gonaid and in wisdom with Loghman. Also Jaami (1991) grants many other aspects to Khaghani's life than poetry.

All these instances reveal Khaghani's contemporaries' outlook on the mystical concepts introduced by him. Even though there are many biographers delving into the subject, none has ever mentioned a curious point about him. The present study opens a new window into the subject.

In the course of current studies, Forouzanfar (2001) after a discourse about biographers opens a part about Khaghani's change of attitudes; although there are some doubts to different versions of this, the totality of the issue concerning Khaghani's change of attitude from the beginning to the end is out of question. He sees mysticism of Khaghani of the medium level in contrast to the high level mystics concerning his way of thought. Confirming Forouzanfar, Sajjadi (2003) also considers Khaghani's mysticism on par with Sanaii as not belonging to the higher levels and like average mystics looking to superficialities and o not the higher good of the world.

Ghani (2001) includes Khaghani as a mystic, and credits some poets skilled in ode such as Sanaii and Khaghani also as old mystical poets. Zarinkub (1999) also considers khaghani on par with Sanaii as a man of insight and intuition. Madankan (2002) concludes that Khaghani is more of a tutor of mysticism than a real mystic and classifies his mysticism as theoretical in contrast with the real one, arguing that intuition in Khaghani is a temporary phase and does not persist.

Considering the above and along with the outlook of the present and the past, a text mining study of mystical concepts would be the most logical assessment of him; therefore the volume of mystical odes and lines, their distribution in the odes and the related subjects would provide the materials of analysis. From this point of vantage, due to the visibility of the dominance of concepts and expressions in in figures and digits, judging in accordance with the prevalence of mysticism in his works would be closer to reality and it would be easier to show how much of his thoughts are flooded with mystical concepts.

In this paper, text mining and machine learning techniques are applied to literary studies. The rest of the paper is organized as follows. Section 2 concerns the literature review of the text mining and machine learning techniques. In Section 3, different issues such as samples, data collection, and applied approaches are considered in details. The results of text mining approaches and machine learning techniques are given in Section 4. Section 5 also concerns the discussions.

2. Text (Data) Mining

Many scholars have studied Khaghani's mysticism. However, statistics and text mining have never been the means. Hence, considering the fact that these kinds of studies bring the mystical colors of Khaghani's works in light, the significance of the work seems out of question.

Text mining provides an exciting approach for extracting knowledge from text data. Recently, using text mining and sentiment analysis (SA) have sought to be exploited in many research fields. There are many applications and enhancements on SA algorithms that were proposed in the last few years. Hatzivassiloglou and McKeown (1997) established the first sentiment analysis, using syntactic structure. Turney and Littman (2003) established an opinion mining lexicon based on dependency criteria, which include two main stages. At the first stage, syntactic phrases including adjectives or adverbs are extracted from different sentences according to syntactic category label of phrases. At the second stage, the polarity of each extracted phrase is determined. Popescu and Etzioni (2007) introduced the OPINE method including four steps of features identification, identifying the reviews related to each feature, determination of reviews' polarity and the final ranking. In their method, Pointwise Mutual Information (PMI) calculation was used to identify the words. Abbasi et al. (2008) developed a hybrid genetic algorithm (namely Entropy Weighted Genetic Algorithm (EWGA)) that incorporated the Information Gain heuristic with the entropy metric for feature selection. Sotudeh and Horri (2008) tried to illuminate how countries are benefiting from Open Access advantage. Sotudeh and Horri (2009) investigated the countries positioning in open access journals system. Sotudeh (2010) tried to clarify the country's science system performance using regression analyses. Chen and Tseng (2011) have used two multiclass SVM-based approaches: One-versus-All SVM and SingleMachine Multi-class SVM to categorize reviews. Maks and Vossen (2012) applied SA on news articles. Sotudeh (2012) tried to propose the use of specialty diversity, specialty stability, and the in evaluating the contribution sustainability of a science system at macro level. Li and Li (2013) applied SVMs as a sentiment polarity classifier. Unlike the binary classification problem, they argued that opinion subjectivity and expresser credibility should also be taken into consideration. The comparison between the parameters of two datasets or models has been considered in several works [Haghbin et al. (2011); Mahmoudi and Mahmoudi [(2014a), (2014b)], Mahmoudi et al. (2016), Mahmoudi et al. (2017), Mahmoudi et al. (2018), Mahmoudi (2018)]. Jalali et al. (2018) triggered the investigation and depicting of scientific trends in e-learning by using two scientometric methods named burst detection and clustering analysis. Mahmoudi and Abbasalizadeh [(2018a), (2018b), (2018c)] and Mahmoudi et al. (2018) applied clustering method to analyze Saadi's lyric poems, Quran and Moulana's divan, respectively.

3. Methodology

Based on the nature of the research, different issues such as samples, data collection, and statistical procedures are considered in detail in this section. The first part concerns the characteristics of the samples of the study and data collection. Then, the procedures which were applied to analyze the collected data are explained.

3.1. Data Collection

In this study, all the lines (8024 lines) of the odes in Khaghani's Divan have been considered. Table 3.1 indicates the descriptive statistics about the Khaghani's Divan.

Table 3.1: Descriptive statistics about the lines of Khaghani's Divan

N	Minimum	Maximum	Mean	Std. Deviation
132	15	208	60.79	33.41

As can be seen in Table 3.1, the Khaghani's Divan contained of 132 odes. The smallest and largest odes have 15 and 208 lines, respectively. Also the mean and the standard deviation of the lines for the odes of the Khaghani's Divan are 60.79 and 33.41, respectively.


First, these lines must be classified and coded into three categories:

- > Mystical couplets: couplets revealing mystical expressions and concepts literally.
- > Borderlines: couplets merging on both mystical and non-mystical interpretations.
- > Non-mystical couplets: couplets with no sign of lexical of conceptual mysticism.

The classification is done based on the existence of mystical and borderlines combinations (given in Table 3.2), in the lines. We call this process as *Conceptometric* (measuring the concept).

Type of Combination				
Mystical Combinations	Borderlines Combinations			
love + perdition	love + idol			
love + self-conscience	wine + joy			
poverty + love	heart + lip			
need (or want) of God	heart + hair			
poverty + retreat	wine + lip			
poverty + hermitage perdition +	wine + hair			
retreat	love + cup			
perdition + hermitage	wine + love			
glory + heart	rose wine + love			
love + heart	love + musician + cupbearer			
heart + religion	drunkenness + love,			
glory + hermitage	drunkenness + wisdom,			
glory + retreat	drunkenness + sorrow			
glory + hermitage + sky	wine + retreat			
glory + retreat +sky	wine + hermitage			
heart + sky	night + hair			
Darvish	heart + mole			
path + religion	love + wisdom + mole			
heaven	love + night + light			
heart + ego	love + night + glory			
glory + heart + pray	love + night + fire			

Table 3.2: Different combinations to classify the lines



Based on these combinations, all of the lines are clustered into mystical, non-mystical, and borderlines categories.

The steps of this research are according to on cross industry standard process for data mining (CRISP-DM) model that has been named as the top methodology for data science projects. Six steps of implementing the CRISP-DM are as follows:

(1) Problem Understanding: Develop an understanding of the objectives and translate this into a data mining problem to construct a plan to achieve desired goals.

(2) Data Understanding: Identify initial source of data and evaluate raw data for data integrity problems.

(3) Data Preparation: Pre-process, scrub, and construct relevant data into final dataset.

(4) Modeling: Develop various models using comparable analytical techniques.

(5) Evaluation: Evaluate and assess the results of each model against each other and against the goals of the study.

(6) Deployment: Deploy the models for applying in analysis.

The proposed framework in our paper is based on CRISP-DM framework which has been illustrated in Figure 3.1.

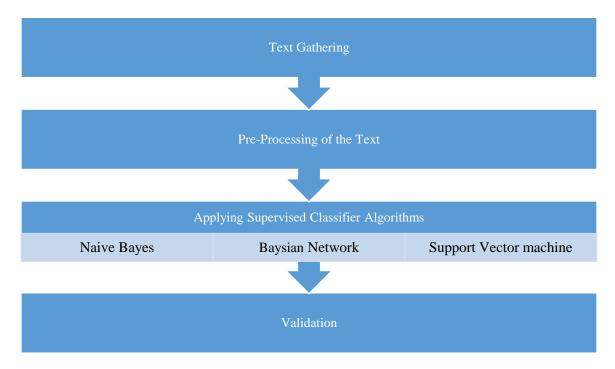


Figure 3.1: Steps of SA Framework

3.2. Data Analysis

As mentioned in Section 3.1, all the lines in Khaghani's Divan (Khaghani (2003)) must be classified and coded into three categories. In this research, understanding the mystical concepts is the objective of the problem. Data understanding in this study refers to the mystical concepts of the lines of Khaghani. In modeling, we used three types of models including Naive Bayes and Sentiment Analysis. In evaluation phase, we compare the results.

3.2.1. Sentiment Analysis (SA) is an interesting field of research in text mining field which study of individuals', attitudes and emotions toward a topic. In SA, each word has been labeled as positive or negative. For their classification, Machine learning techniques have been used in most of the studies (Behoora and Tucker (2015); Yagci and Kitsikoudis (2015). Machine learning approach is based on well-known maximum likelihood (ML) algorithms to solve the SA text classification problem. The problem of text classification in Sentiment Analytics is defined as follow:

We have a set of training records $D = \{X_1, X_2, ..., X_n\}$ where each record is labeled to a class and then the classification model is applied to the class labels for a given instance of unknown class which can predict based on class label. Because of having class label, the supervise learning is utilized in most of the SA problems just like this study. The supervised learning method is always based on labeled training data sets that are available in the study. There are many kinds of supervised classifiers in literature. Naive Bayes Classifier, Bayes Network and Support Vector Machines (SVM) are represented as the most frequently used classifiers in SA which we describe them here.

3.2.1.1. Naive Bayes Classifier (NB). The Naive Bayes classifier is the simplest and most commonly used classifier. Naive Bayes classification model computes the posterior probability of a class, based on the distribution of the words in the document. The model works with the BOWs feature extraction which ignores the position of the word in the document. It uses Bayes Theorem to predict the probability that a given feature set belongs to a particular label.

 $\Pr(label|features) = \frac{\Pr(label) \times \Pr(features|label)}{\Pr(features)}.$

Pr(label) is the prior probability of a label or the likelihood that a random feature set the label. Pr(features|label) is the prior probability that a given label, a feature set is being classified as the label. Pr(features) is the prior probability that a given feature set is occurred. Given the naive assumption which states that all features are independent, the equation could be rewritten as follows:

$$\Pr(label|features) = \frac{\Pr(label) \times \Pr(f_1|label) \times \dots \times \Pr(f_n|label)}{\Pr(features)}.$$

3.2.1.2. Bayesian Network (BN). The main assumption of the NB classifier is the independence of the features. The other extreme assumption is to assume that all the features are fully dependent. This leads to the BN model which is a directed acyclic graph whose nodes represent random variables, and edges represent conditional dependencies. BN is considered a complete model for the variables and their relationships. Therefore, a complete joint probability distribution (JPD), over all the variables, is specified for a model. In text mining, BN is costly in terms of computational complexities; that is why, it is not frequently used.

3.2.1.3. Support Vector Machines Classifiers (SVM). The main principle of SVMs is to determine linear separators in the search space which can best separate the different classes. Text data are ideally suited for SVM classification because of the sparse nature of text, in which few features are irrelevant, but they tend to be correlated with one another and generally organized into linearly separable categories. SVM can construct a nonlinear decision surface in the original feature space by mapping the data instances non-linearly to an inner product space where the classes can be separated linearly with a hyperplane (Aizerman et al. (1964)).

Then based on the result of SVM, all the lines in Khaghani's Divan had been classified and coded into three categories (Mystical, Non-mystical, and Borderline), and the data gathered from classified categories were fed into the computer item by item according to their own values (codes) and were analyzed using the Statistical Package for Social Sciences (SPSS) Version 24, and R software.

4. Results

The first subsection concerns the text mining analysis. The second and third Subsections report the descriptive statistics about the different line's categories, and the different ode's categories, respectively. Subsection four concerns the trend analysis of the lines.

Three classifying algorithms have been implemented on the lines. 80% of labeled lines in the data set have been considered as a training set and 20% of labeled lines have been considered as test set for evaluating three classifiers on the data set. The results of applying Naive Bayes, Bayesian Network and SVM show the accuracy 78.43%, 74.97% and 86.54%, respectively baed on a cross-validation approach. According to the results, SVM has been chosen as the best classifier among other classifier algorithms. At last, the results has been shown in a recommender system which gets a data set as input and calculates the accuracy of the data set regard to three classifier mentioned algorithms. The algorithm behaviors are summarized in the Table 4.1.

Table 4.1: Results of the accuracy of Naive Bayes, Bayesian Network and SVM algorithms

Algorithm	Naive Bayes	Bayesian Network	SVM
Accuracy	78.43%	74.97%	86.54 %

Table 4.2 shows the descriptive statistics of the different line's categories based on SVM, which represents frequency and relative frequency (percent) of the different line's categories. Also, Figure 4.1 shows the bar chart for the different line's categories.

Table 4.2: Descriptive statistics of the different line's categories

Type of Line	Frequency	Percent
Mystical	1544	18.93
Non- mystical	6341	77.75
Borderline	271	3.32
Total	8156	100.0

As can be seen, 1544 (18.93%) of lines are mystical, 6341 (77.75%) lines are non-mystical, and 271 (3.32%) lines are Borderline.

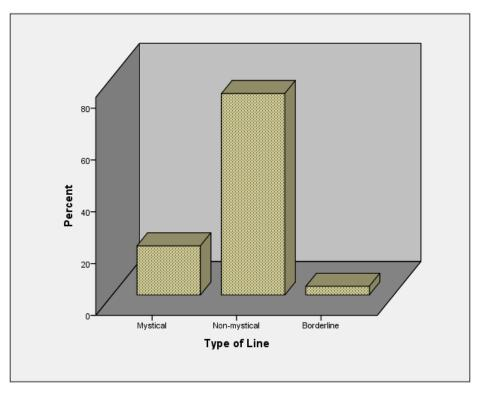


Figure 4.1: Bar chart of different line's categories

Table 4.4 shows the descriptive statistics of the different ode's categories based on SVM which represents frequency and relative frequency (percent) of the different ode's categories. Also, Figure 4.2 shows the bar chart for the different ode's categories.

Type of Ode	Frequency	Percent
Mystical	21	15.9
Non- mystical	100	75.8
Borderline	11	8.3
Total	132	100.0

Table 4.4: Descriptive statistics of the different ode's categories

As can be seen, 21 (15.9%) of odes are mystical, 100 (75.8%) of odes are non-mystical, and 11 (8.3%) of odes are borderline.

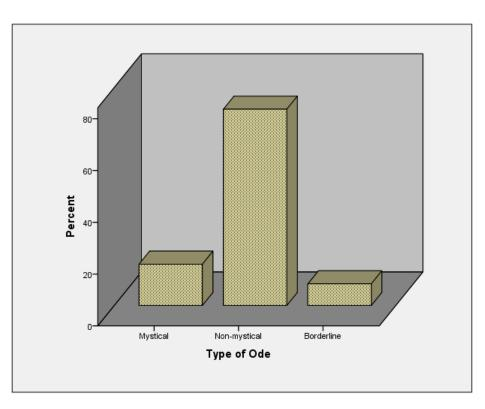


Figure 4.2: Bar chart of different ode's categories

5. Discussion

In this study it was demonstrated that how text mining and machine learning techniques can be useful to literary researches. First CRISP-DM was developed according to SA for analysis of the lines of Khaghani's Divan using text mining and sentiment analysis. Then we compared the sentiment analysis over three machine learning text classifier algorithm. Naive Bayes, Bayesian Network and SVM were utilized to compare and choose the best classifier.

References

Abbasi, A., et al. (2008). Sentiment analysis in multiple languages: Feature selection for opinion classification in Web forums. *ACM Transactions on Information Systems (TOIS)* **26 (3)**:12.

Aizerman, A., et al. (1964). Theoretical foundations of the potential function method in pattern recognition learning. *Automation and remote control* **25**: 821-837.

Behoora, I., Tucker, C. S. (2015). Machine learning classification of design team members' body language patterns for real time emotional state detection. *Design Studies* **39**: 100-127.

Chen, C. C., Tseng, Y. D. (2011). Quality evaluation of product reviews using an information quality framework. *Decision Support Systems* **50** (4): 755-768.

Forouzanfar, B. (2001). Sokhan va Sokhanvaran. Kharazmi Publications, Tehran, .5th edition.

Ghani, G. (2001). The History of Mysticism in Islam. Zavvareh Publications, Tehran.

Haghbin, H., Mahmoudi, M. R., Shishebor, Z. (2011). Large Sample Inference on the Ratio of Two Independent Binomial Proportions. Journal of Mathematical Extension **5(1):** 87-95.

Hatzivassiloglou, V., McKeown, K. R. (1997). Predicting the semantic orientation of adjectives. Proceedings of the 35th annual meeting of the association for computational linguistics and eighth conference of the european chapter of the association for computational linguistics, Association for Computational Linguistics.

Jaami, N. A. A. (1991). Nafahat Ol-Ons. edt. by Abedi, M., Ettelaat Publication, Tehran.

Jafar Jalali, S.M., Mahdizadeh, E., Mahmoudi, M.R., Moro, S. (2018). Analytical assessment process of elearning domain research between 1980 and 2014, *Int. J. Management in Education* **12**(**1**): 43–56.

Khahgani, Afzal-Adin Badil ben Ali. (2003). *Divan*. Edt. by Sajjadi, Z., Zavareh Publications, Tehran. 7th edition.

Li, Y. M., Li, T. Y. (2013). Deriving market intelligence from microblogs. *Decision Support Systems* 55 (1): 206-217.

Madankan, M. (2002). Khaghani's Mysticism. Humanities department's magazine (Tabriz) 45 (185): 7-21.

Mahmoudi, M. R. (2018). On Comparing Two Dependent Linear and Nonlinear Regression Models. *Journal of Testing and Evaluation.* **47** (1). DOI: <u>10.1520/JTE20170461</u>, In Press.

Mahmoudi, M. R., Abbasalizadeh, A. (2018a). On comparing and clustering the alternatives of love in Saadi's lyric poems (Ghazals), *Digital Scholarship in the Humanities. DOI:10.1093/llc/fqy024. In Press.*

Mahmoudi, M. R., Abbasalizadeh, A. (2018b). Statistical analysis about the order of Quran's revelation, *Digital Scholarship in the Humanities. DOI:10.1093/llc/fqy030. In Press.* Mahmoudi, M. R., Abbasalizadeh, A. (2018c). How Statistics and Text Mining Can be Applied to Literary Studies?, *Digital Scholarship in the Humanities*. In Press.

Mahmoudi, M. R., Abbasalizadeh, A., Rahmati, M. (2018). An Statistical Approach to Investigate the Alternatives of Love in Moulana's Divan', International Journal of Business Intelligence and Data Mining, In Press.

Mahmoudi, M. R., Mahmoodi, M. (2014a). Inferrence on the Ratio of Variances of Two Independent Populations. Journal of Mathematical Extension **7(2)**:83-91.

Mahmoudi, M. R., Mahmoodi, M. (2014b). Inferrence on the Ratio of Correlations of Two Independent Populations. Journal of Mathematical Extension **7**(**4**): 71-82.

Mahmoudi, M. R., Maleki, M., Pak, A. (2017). Testing the Difference between Two Independent Time Series Models. *Iranian Journal of Science and Technology: Sciences* **41(3)**: 665-669.

Mahmoudi, M. R., Maleki, M., Pak, A. (2018). Testing the Equality of Two Independent Regression Models, *Communications in Statistics-Theory and Methods* **47** (12): 2919-2926.

Mahmoudi, M. R., Mahmoudi, M., Nahavandi, E. (2016). Testing the Difference between Two Independent Regression Models. Communications in Statistics -- Theory and Methods **45(21)**: 6284-6289.

Maks, I., Vossen, P. (2012). A lexicon model for deep sentiment analysis and opinion mining applications. *Decision Support Systems* **53** (4): 680-688.

Moulavi, Jalil Adin Mohammed. (2007). Fie He Ma Fih. Edt. by Forouzanfar, M. H., Zavareh Publications, Tehran.

Oufi, M. (1982). Lobab- Albab. Edt. by Abbasi, M., Fakhr-E-Razi Bookshop Publication, Tehran.

Popescu, A, M., OEtzioni, O. (2007). Extracting product features and opinions from reviews. *Natural language processing and text mining*, **Springer**: 9-28.

Sotudeh, H., Horri, A. (2008). Great expectations: The role of Open Access in improving countries' recognition. *Scientometrics* **76**: 69-93.

Sotudeh, H., Horri, A. (2009). Countries positioning in open access journals system: An investigation of citation distribution patterns. *Scientometrics* **81**: 7-31.

Sotudeh, H. (2010). Are Iranian scientists recognized as their productivity enhances? A comparison of Iran's impact to global norms in different subfields of Science Citation Index during 2002–2005. *Scientometrics* **83**: 39-54.

Sotudeh, H. (2012). How sustainable a scientifically developing country could be in its specialties? The case of Iran's publications in SCI in the 21st century compared to 1980s, *Scientometrics* **91**: 231-243.

Tabrizi, Shams adin Mohammed. (1990). *Shams Papers*. Book 1. edt. by Movahed, M. A., Kharazmi Publications, Tehran. 1st edition.

Turney, P. D., Littman, M. L. (2003). Measuring praise and criticism: Inference of semantic orientation from association. *ACM Transactions on Information Systems (TOIS)* **21** (4): 315-346.

Yagci, O., Kitsikoudis, V. (2015). Machine learning based mapping of the wave attenuation mechanism of an inclined thin plate. *Applied Ocean Research* **53**: 107-115.

Zarinkub, A. H. (1999). Didar be Kaabe ye Jaan. Sokhan Publications. 5th edition. Tehran.

Samadianfard, Saeed, et al. "Wind speed prediction using a hybrid model of the multi-layer perceptron and whale optimization algorithm." Energy Reports 6 (2020): 1147-1159.

Taherei Ghazvinei, Pezhman, et al. "Sugarcane growth prediction based on meteorological parameters using extreme learning machine and artificial neural network." Engineering Applications of Computational Fluid Mechanics 12.1 (2018): 738-749.

Qasem, Sultan Noman, et al. "Estimating daily dew point temperature using machine learning algorithms." Water 11.3 (2019): 582.

Mosavi, Amir, and Atieh Vaezipour. "Reactive search optimization; application to multiobjective optimization problems." Applied Mathematics 3.10A (2012): 1572-1582.

Shabani, Sevda, et al. "Modeling pan evaporation using Gaussian process regression K-nearest neighbors random forest and support vector machines; comparative analysis." Atmosphere 11.1 (2020): 66.

Ghalandari, Mohammad, et al. "Aeromechanical optimization of first row compressor test stand blades using a hybrid machine learning model of genetic algorithm, artificial neural networks and design of experiments." Engineering Applications of Computational Fluid Mechanics 13.1 (2019): 892-904.

Mosavi, Amir. "Multiple criteria decision-making preprocessing using data mining tools." arXiv preprint arXiv:1004.3258 (2010).

Karballaeezadeh, Nader, et al. "Prediction of remaining service life of pavement using an optimized support vector machine (case study of Semnan–Firuzkuh road)." Engineering Applications of Computational Fluid Mechanics 13.1 (2019): 188-198.

Asadi, Esmaeil, et al. "Groundwater quality assessment for sustainable drinking and irrigation." Sustainability 12.1 (2019): 177.

Mosavi, Amir, and Abdullah Bahmani. "Energy consumption prediction using machine learning; a review." (2019).

Dineva, Adrienn, et al. "Review of soft computing models in design and control of rotating electrical machines." Energies 12.6 (2019): 1049.

Mosavi, Amir, and Timon Rabczuk. "Learning and intelligent optimization for material design innovation." In International Conference on Learning and Intelligent Optimization, pp. 358-363. Springer, Cham, 2017.

Torabi, Mehrnoosh, et al. "A hybrid machine learning approach for daily prediction of solar radiation." International Conference on Global Research and Education. Springer, Cham, 2018.

Mosavi, Amirhosein, et al. "Comprehensive review of deep reinforcement learning methods and applications in economics." Mathematics 8.10 (2020): 1640.

Ahmadi, Mohammad Hossein, et al. "Evaluation of electrical efficiency of photovoltaic thermal solar collector." Engineering Applications of Computational Fluid Mechanics 14.1 (2020): 545-565.

Ghalandari, Mohammad, et al. "Flutter speed estimation using presented differential quadrature method formulation." Engineering Applications of Computational Fluid Mechanics 13.1 (2019): 804-810.

Ijadi Maghsoodi, Abteen, et al. "Renewable energy technology selection problem using integrated h-swaramultimoora approach." Sustainability 10.12 (2018): 4481.

Mohammadzadeh S, Danial, et al. "Prediction of compression index of fine-grained soils using a gene expression programming model." Infrastructures 4.2 (2019): 26.

Sadeghzadeh, Milad, et al. "Prediction of thermo-physical properties of TiO2-Al2O3/water nanoparticles by using artificial neural network." Nanomaterials 10.4 (2020): 697.

Choubin, Bahram, et al. "Earth fissure hazard prediction using machine learning models." Environmental research 179 (2019): 108770.

Emadi, Mostafa, et al. "Predicting and mapping of soil organic carbon using machine learning algorithms in Northern Iran." Remote Sensing 12.14 (2020): 2234.

Shamshirband, Shahaboddin, et al. "Developing an ANFIS-PSO model to predict mercury emissions in combustion flue gases." Mathematics 7.10 (2019): 965.

Salcedo-Sanz, Sancho, et al. "Machine learning information fusion in Earth observation: A comprehensive review of methods, applications and data sources." Information Fusion 63 (2020): 256-272.